
CARMIGNAC PORTFOLIO GLOBAL BOND F USD ACC HDG







LUXEMBOURG SICAV SUB-FUND

LU0992630912 Weekly factsheet - 07/03/2025

INVESTMENT OBJECTIVE

International fixed income fund that implements interest rate, credit and currency strategies across the globe. Its flexible and opportunistic style enables the Fund to implement a largely unconstrained, conviction-driven allocation and swiftly adapt, when necessary, to fully exploit opportunities in all market conditions. In addition, the Fund seeks to invest sustainably for long-term growth and implements a socially responsible investment approach. The Fund aims to outperform its reference indicator over 3 years.

PERFORMANCE (%) (Net of fees)

	Fund	Reference Indicator		
Week	-1.74	-3.91		
Month	-0.99	-3.36		
Beginning of the year	1.35	-2.18		
5 Years	9.15	-14.50		

ANNUAL PERFORMANCE (%) (Net of fees)

	2024	2023	2022	2021	2020	2019	2018	2017	2016	2015
F USD Acc Hdg	3.52	4.84	-3.86	1.10	6.33	11.49	-1.03	0.83	10.81	3.86
Reference Indicator	2.78	0.50	-11.79	0.60	0.62	7.97	4.35	-6.16	4.60	8.49

Past performance is not necessarily indicative of future performance. Performances are net of fees (excluding possible entrance fees charged by the distributor).

ASSET ALLOCATION

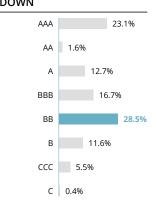
and the second s	
Bonds	89.9%
Developed Countries Government Bonds	29.7%
North America	20.7%
Asia-Pacific	1.5%
Europe	7.0%
Eastern Europe	0.5%
Emerging Markets Government Bonds	29.3%
Africa	6.8%
Latin America	5.0%
Eastern Europe	10.3%
Middle East	7.3%
Developed Countries Corporate Bonds	11.1%
Consumer Discretionary	1.4%
Consumer Staples	0.4%
Energy	3.2%
Financials	3.5%
Industrials	0.3%
Materials	0.6%
Real Estate	1.7%
Emerging Markets Corporate Bonds	16.5%
Consumer Discretionary	0.2%
Energy	7.6%
Financials	3.8%
Industrials	1.4%
Materials	1.5%
Real Estate	0.6%
Communication Services	1.0%
Utilities	0.4%
Collateralized Loan Obligation (CLO)	3.3%
Equities	0.5%
Cash, Cash Equivalents and Derivatives Operations	9.6%

MATURITY BREAKDOWN



Maturity dates are based on the next call date when available.

RATING BREAKDOWN





A. Adjriou

KEY FIGURES

Modified Duration	5.1
Yield to Maturity ⁽¹⁾	5.3%
Average Rating	BBB+
Average Coupon	4.6%
Number of Bond Issuers	93
Number of Bonds	120

(1) Calculated at the fixed income bucket level.

PROFILE

FUND

SFDR Fund Classification: Article 8

Domicile: Luxembourg **Fund Type:** UCITS **Legal Form:** SICAV

SICAV Name: Carmignac Portfolio

Fiscal Year End: 31/12

Subscription/Redemption: Daily

Order Placement Cut-Off Time: Before 18:00

(CET/CEST)

Fund Inception Date: 14/12/2007

SHARE

Dividend Policy: Accumulation **Date of 1st NAV:** 15/11/2013 **Base Currency:** USD

FUND MANAGER(S)

Abdelak Adjriou since 01/09/2021

REFERENCE INDICATOR

JPM Global Government Bond index.

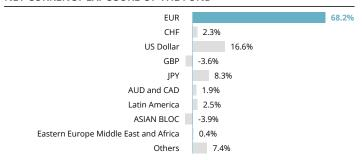


CARMIGNAC PORTFOLIO GLOBAL BOND FUSD ACC HDG

GEOGRAPHIC BREAKDOWN

North America Europe Latin America Eastern Europe Middle East 10.1% Africa Asia-Pacific Asia 0.7%

NET CURRENCY EXPOSURE OF THE FUND



TOP TEN - BONDS

Name	Country	Rating	%
UNITED STATES 4.00% 28/02/2030	USA	Investment Grade	7.8%
UNITED STATES 0.12% 15/04/2026	USA	Investment Grade	5.8%
UNITED STATES 1.62% 15/10/2029	USA	Investment Grade	4.2%
POLAND 2.00% 25/08/2036	Poland	Investment Grade	4.0%
UNITED STATES 1.50% 15/02/2053	USA	Investment Grade	3.0%
OMAN 6.75% 28/10/2027	Oman	High Yield	2.6%
ITALY 2.00% 01/12/2025	Italy	Investment Grade	2.0%
SPAIN 2.50% 31/05/2027	Spain	Investment Grade	2.0%
SPAIN 1.15% 30/11/2036	Spain	Investment Grade	2.0%
HUNGARY 4.50% 16/06/2034	Hungary	Investment Grade	2.0%
Total			35.4%

CHARACTERISTICS

Share Class	Date of 1st NAV	Bloomberg	ISIN	Management Fee	Entry costs ⁽¹⁾	Exit costs ⁽²⁾	Management fees and other administrative or operating costs (3)	Transaction costs ⁽⁴⁾	Performance fees ⁽⁵⁾	Minimum Initial Subscription ⁽⁶⁾
F USD Acc Hdg	15/11/2013	CARGBFU LX	LU0992630912	Max. 0.6%	_	_	0.81%	0.83%	20%	_

(1) We do not charge an entry fee. (2) We do not charge an exit fee for this product. (3) of the value of your investment per year. This estimate is based on actual costs over the past year. (4) of the value of your investment per year. This is an estimate of the costs incurred when we buy and sell the investments underlying the product. The actual amount varies depending on the quantity we buy and sell. (5) when the share class overperforms the Reference indicator during the performance period. It will be payable also in case the share class has overperformed the reference indicator but had a negative performance. Underperformance is clawed back for 5 years. The actual amount will vary depending on how well your investment performs. The aggregated cost estimation above includes the average over the last 5 years, or since the product creation if it is less than 5 years. (6) Please refer to the prospectus for the minimum subsequent subscription amounts. The prospectus is available on the website: www.carmignac.com.

MAIN RISKS OF THE FUND

CREDIT: Credit risk is the risk that the issuer may default. INTEREST RATE: Interest rate risk results in a decline in the net asset value in the event of changes in interest rates. CURRENCY: Currency risk is linked to exposure to a currency other than the Fund's valuation currency, either through direct investment or the use of forward financial instruments. DISCRETIONARY MANAGEMENT: Anticipations of financial market changes made by the Management Company have a direct effect on the Fund's performance, which depends on the stocks selected.

The Fund presents a risk of loss of capital.

IMPORTANT LEGAL INFORMATION

Source: Carmignac at 07/03/2025. **This document is intended for professional clients**. Copyright: The data published in this presentation are the exclusive property of their owners, as mentioned on each page. From 01/01/2013 the equity index reference indicators are calculated net dividends reinvested. This document may not be reproduced, in whole or in part, without prior authorisation from the management company. This document does not constitute a subscription offer, nor does it constitute investment advice. Access to the Fund may be subject to restrictions with regard to certain persons or countries. The Fund is not registered in North America, in South America, in Asia nor is it registered in Japan. The Funds are registered in Singapore as restricted foreign scheme (for professional clients only). The Fund has not been registered under the US Securities Act of 1933. The Fund may not be offered or sold, directly or indirectly, for the benefit or on behalf of a U.S. person, according to the definition of the US Regulation S and/or FATCA. The Fund presents a risk of loss of capital. The risks and fees are described in the KID (Key Information Document). The Fund's prospectus, KIDs and annual reports are available at www.carmignac.com, or upon request to the Management Company. The KID must be made available to the subscriptor. The Management Company can cease promotion in your country anytime. Investors have access to a summary of their rights in English on the following link at section 5: https://www.carmignac.com/en_US/regulatory-information. - In Switzerland, the Fund's respective prospectuses, KIDs and annual reports are available at www.carmignac.ch, or through our representative in Switzerland, CACEIS (Switzerland) S.A., Route de Signy 35, CH-1260 Nyon. The paying agent is CACEIS Bank, Montrouge, Nyon Branch / Switzerland, Boute de Signy 35, 1260 Nyon. In the United Kingdom, the Funds' respective prospectuses, KIDs and annual reports are available at www.carmignac.co.uk, or upon request to the Managemen

CARMIGNAC GESTION, 24, place Vendôme - F-75001 Paris - Tél: (+33) 01 42 86 53 35 Investment management company approved by the AMF Public limited company with share capital of € 13,500,000 - RCS Paris B 349 501 676 CARMIGNAC GESTION Luxembourg, - City Link - 7, rue de la Chapelle - L-1325 Luxembourg - Tel: (+352) 46 70 60 1 Subsidiary of Carmignac Gestion - Investment fund management company approved by the CSSF Public limited company with share capital of € 23,000,000 - RCS Luxembourg B 67 549

