
CARMIGNAC CREDIT 2029 AW EUR ACC



Recommended minimum investment horizon:



FRENCH MUTUAL FUND (FCP)

FR001400M1N0

INVESTMENT OBJECTIVE

Carmignac Credit 2029 is a target maturity bond fund that follows a buy-and-hold strategy on credit markets. With a careful selection of issuers, a target performance objective and predetermined end date**, Carmignac Credit 2029 gives investors visibility over their investment and diversifies the risks to which they are exposed. The Fund targets an annualised performance (net of management fees) between its inception on 20/09/2023 and maturity on 28/02/2029, as described in the prospectus for each unit. The objective does not constitute a promise of return or performance, the performance is not guaranteed.

PERFORMANCE

Past performance is not necessarily indicative of future performance. Performances are net of fees (excluding possible entrance fees charged by the distributor).

FUND PERFORMANCE SINCE LAUNCH (Basis 100 - Net of fees)

European regulation requires a minimum one-year Fund performance to be displayed.

CUMULATIVE AND ANNUALIZED PERFORMANCE (as of 31/07/2024 - Net of fees)

European regulation requires a minimum one-year Fund performance to be displayed.

ANNUAL PERFORMANCE (%) (Net of fees)

European regulation requires a minimum one-year Fund performance to be displayed.

STATISTICS (%)

PERFORMANCE CONTRIBUTION

European regulation requires a minimum one-year Fund performance to be displayed.



P. Verlé

KEY FIGURES

Modified Duration	3.1
Yield to Maturity (EUR) ⁽¹⁾	5.6%
Average Rating	BBB
Average Coupon	5.7%
Number of Bond Issuers	203
Number of Bonds	250

(1) Calculated at the fixed income bucket level.

FUND

SFDR Fund Classification: Article 8 Domicile: France Fund Type: UCITS Legal Form: FCP Fiscal Year End: 31/12 Subscription/Redemption: Daily Order Placement Cut-Off Time: Before 13:00 (CET/CEST) Fund Inception Date: 20/10/2023 Fund AUM: 383M€ / 414M\$ (2) Fund Currency: EUR

SHARE

Dividend Policy: Accumulation Date of 1st NAV: 22/11/2023 Base Currency: EUR Share class AUM: 0.15M€ NAV: 109.91€

FUND MANAGER(S)

Pierre Verlé since 20/10/2023 Alexandre Deneuville since 20/10/2023 Florian Viros since 20/10/2023

OTHER ESG CHARACTERISTICS

Minimum % Taxonomy Alignment 0% Minimum % Sustainable Investments 0% Principal Adverse Impact Indicators Yes



For the share class Carmignac Credit 2029 AW EUR Acc. Risk Scale from the KID (Key Information Document). Risk 1 does not mean a risk-free investment. This indicator may change over time. (2) Exchange Rate EUR/USD as of 31/07/2024.

MARKETING COMMUNICATION

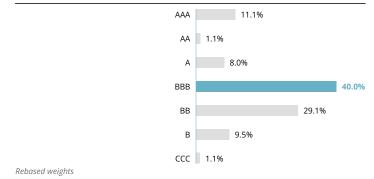
Please refer to the KID/prospectus of the fund before making any final investment decisions. For more information please visit www.carmignac.lu



ASSET ALLOCATION

onds	106.4%
Developed Countries Corporate Bonds	63.3%
Consumer Discretionary	6.3%
Consumer Staples	2.6%
Energy	7.0%
Financials	36.3%
Healthcare	0.4%
Industrials	3.9%
Information Technology	0.6%
Materials	0.2%
Real Estate	2.6%
Communication Services	0.4%
Utilities	3.0%
Emerging Markets Corporate Bonds	14.3%
Consumer Discretionary	0.8%
Consumer Staples	0.3%
Energy	1.5%
Financials	9.5%
Healthcare	0.2%
Industrials	1.3%
Materials	0.4%
Real Estate	0.2%
Utilities	0.2%
Collateralized Loan Obligation (CLO)	28.7%
ash, Cash Equivalents and Derivatives Operations	-6.49

RATING BREAKDOWN



GEOGRAPHIC BREAKDOWN

	Europe		79.8%
E	astern Europe	5.9%	
1	North America	5.0%	
	Latin America	4.6%	
	Asia-Pacific	1.3%	
	Middle East	1.3%	
	Asia	1.3%	
	Africa	0.9%	
Rebased weights			

TOP TEN - BONDS

Name	Country	Rating	%
LLOYDS BANKING GROUP 06/11/2029	United Kingdom	Investment Grade	2.4%
POWSZECHNA KASA OSZCZEDNOSCI BANK POLSKI 18/06/2028	Poland	Investment Grade	2.1%
SANI/IKOS FINANCIAL HOLDINGS 1 7.25% 31/07/2026	Greece	High Yield	2.0%
PROJECT GRAND UK 9.00% 01/06/2026	United Kingdom	High Yield	1.6%
IWG US FINANCE 6.50% 28/03/2030	Switzerland	Investment Grade	1.6%
AMBER FINCO 6.62% 15/07/2026	United Kingdom	High Yield	1.5%
APA INFRASTRUCTURE 09/11/2028	Australia	High Yield	1.4%
RCI BANQUE 09/07/2029	France	High Yield	1.3%
BELFIUS BANK 3.62% 11/06/2030	Belgium	Investment Grade	1.3%
CAJA DE COMPENSACION DE ASIGNACION FAMILIAR DE LOS ANDES 7.00% 30/06/2029	Chile	Investment Grade	1.2%
Total			16.4%

FIXED INCOME BREAKDOWN

Fixed Rate Corporate Bonds		58.4%
Collateralized Loan Obligation (CLO)	28.7%	
Floating Rate Corporate Bonds	19.3%	



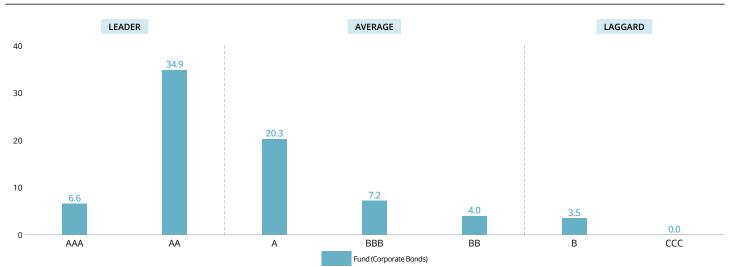
PORTFOLIO ESG SUMMARY

The binding elements of the investment strategy used to select investments, and to attain each of the environmental or social characteristics promoted by this financial product, are:

- The investment universe for corporate bonds is actively reduced by at least 20%;
- Securitization instruments rated D and E in the START proprietary ESG tools are excluded from the fund's investment universe;
- ESG analysis is applied to at least 90% of securities.

PORTFOLIO ESG COVERAGE		ESG SCORE					
Number of issuers in the portfolio	156	Carmignac Credit 2029 AW EUR Acc	A				
Number of issuers rated	155	Source: MSCI ESG					
Coverage Rate	99.4%						
Source: Carmignac							

MSCI ESG SCORE PORTFOLIO



Source: MSCI ESG Score. ESG Leaders represent companies rated AAA and AA by MSCI. ESG Average represent companies rated A, BBB, and BB by MSCI. ESG Laggards represent companies rated B and CCC by MSCI. Portfolio ESG Coverage: 77.1%

TOP 5 ESG RATED PORTFOLIO HOLDINGS

Company	Weight	ESG Rating
APA INFRASTRUCTURE LTD	1.4%	AAA
LA BANQUE POSTALE SA	1.1%	AAA
FINNAIR PLC	0.5%	AAA
IBERDROLA FINANZAS SAU	0.1%	AAA
BAWAG GROUP AG	0.0%	AAA
Source: MSCI ESG		

For more information regarding product disclosure, please refer to the Sustainability-related Disclosures in accordance with Article 10 available on the Fund's webpage.

MARKETING COMMUNICATION



GLOSSARY

Active Management: An investment management approach where a manager aims to beat the market through research, analysis and their own judgement. See also Passive management.

Bottom up investing: Investment based on analysis of individual companies, whereby that company's history, management, and potential are considered more important than general market or sector trends (as opposed to top down investing).

Credit cycle: A credit cycle describes the different phases of access to credit by borrowers. It alternates between periods of easily accessible funds to borrow due to low interest rates and periods of contraction where lending rules are more restrictive and interest rates are higher.

FCP: Fonds commun de placement (French common fund).

High yield: A loan or bond rated below investment grade because of its higher default risk. The return on these securities is generally higher.

Investment grade: A loan or bond that rating agencies have rated AAA to BBB-, generally indicating relatively low default risk.

Modified duration: A bond's modified duration measures the risk attached to a given change in the interest rate. Modified duration of +2 means that for an instantaneous 1% rate increase, the portfolio's value would drop by 2%.

Non-benchmarked: Portfolio construction is a result of Fund manager views and market analysis with no bias to any benchmark.

Rating: The rating measures the creditworthiness of a borrower (bond issuer).

SFDR Fund Classification: Sustainable Finance Disclosure Regulation (SFDR) 2019/2088. EU Act that requires asset managers to classify funds into categories, "Article 8" funds promote environmental and social characteristics, "Article 9" funds have sustainable investments as a measurable objective. In addition to not promoting environmental or social characteristics, "Article 6" funds have no sustainable objectives. For more information, please refer to https://eurlex.europa.eu/eli/reg/2019/2088/oj

UCITS: Undertakings for Collective Investments in Transferable Securities.

UCITS funds are authorised funds that can be sold in any country in the EU. UCITS III regulations allow funds to invest in a wider range of financial instruments, including derivatives.

Yield to Maturity (EUR): The Yield to Maturity (EUR) is the estimated annual rate of return in EUR expected on a bond if held until maturity and assuming all payments made as scheduled and reinvested at this rate. For perpetual bonds, the next call date is used for computation. Note that the yield shown does not take into account fees and expenses of the Fund. The portfolio's YTM (EUR) is the weighted average individual bonds holdings' YTMs (EUR) within the portfolio.

CHARACTERISTICS

Share Class Date of 1st Bloomberg					Management fees		~ (Single Year Performance (%)						
		Bloomberg	ISIN	Management Fee	Entry costs ⁽¹⁾	Exit costs ⁽²⁾	and other administrative or operating costs ⁽³⁾	Transaction costs ⁽⁴⁾			31.07.23-				31.07.19- 31.07.20
A EUR Acc	20/10/2023	CARCAEA FP	FR001400KAV4	Max. 1%	Max. 1%	-	1.14%	0.4%	20%	-	-	-	_	-	-
A EUR Ydis	20/10/2023	CARCRAE FP	FR001400KAW2	Max. 1%	Max. 1%	_	1.14%	0.4%	20%	_	-	-	_	-	-
F EUR Acc	20/10/2023	CARMCFE FP	FR001400KAX0	Max. 0.5%	-	_	0.64%	0.4%	20%	_	-	-	-	-	-
F EUR Ydis	20/10/2023	CARCRFE FP	FR001400KAY8	Max. 0.5%	-	-	0.64%	0.4%	20%	-	-	-	-	-	-
AW EUR Acc	22/11/2023	CARCAWE FP	FR001400M1N0	Max. 1.3%	Max. 1%	-	1.44%	0.4%	-	_	-	-	-	-	-

(1) of the amount you pay in when entering this investment. This is the most you will be charged. Carmignac Gestion doesn't charge any entry fee. The person selling you the product will inform you of

(1) of the annual you pay in where the initial initial weather initials the most you must change.
(2) We do not charge an exit fee for this product.
(3) of the value of your investment per year. This estimate is based on actual costs over the past year.
(4) of the value of your investment per year. This is an estimate of the costs incurred when we buy and sell the investments underlying the product. The actual amount varies depending on the investments underlying the product. The actual amount varies depending on the investment of the costs incurred when we buy and sell the investments underlying the product. The actual amount varies depending on the investment of the costs incurred when we buy and sell the investments underlying the product. The actual amount varies depending on the investment of the costs incurred when we buy and sell the investments underlying the product. The actual amount varies depending on the investment of the costs incurred when we buy and sell the investments underlying the product. The actual amount varies depending on the investment of the costs incurred when we buy and sell the investments underlying the product. The actual amount varies depending on the investments underlying the product.

(b) Note value of the set of the

MAIN RISKS OF THE FUND

CREDIT: Credit risk is the risk that the issuer may default. INTEREST RATE: Interest rate risk results in a decline in the net asset value in the event of changes in interest rates. LIQUIDITY: Temporary market distortions may have an impact on the pricing conditions under which the Fund might be caused to liquidate, initiate or modify its positions. DISCRETIONARY MANAGEMENT: Anticipations of financial market changes made by the Management Company have a direct effect on the Fund's performance, which depends on the stocks selected.

The Fund presents a risk of loss of capital.

IMPORTANT LEGAL INFORMATION

Source: Carmignac at 31/07/2024. Copyright: The data published in this presentation are the exclusive property of their owners, as mentioned on each page. From 01/01/2013 the equity index reference indicators are calculated net dividends reinvested. This document may not be reproduced, in whole or in part, without prior authorisation from the management company. This document does not constitute a subscription offer, nor does it constitute investment advice. Access to the Fund may be subject to restrictions with regard to certain persons or countries. The Fund is not registered in North America, in South America, in Asia nor is it registered in Japan. The Fund sare registered in Singapore as restricted foreign scheme (for professional clients only). The Fund has not been registered under the US Securities Act of 1933. The Fund presents a risk of loss of capital. The risks and fees are described in the KID (Key Information Document). The Fund's prospectus, KIDs and annual reports are available at www.carmignac.com/ or upon request to the Management Company. The KID must be made available to the subscriber prior to subscription. The Management Company can cease promotion in your country anytime. Investors have access to a summary of their rights in English on the following link at section 6: https://www.carmignac.ch, or through our representative in Switzerland, CACEIS (Switzerland), S.A., Route de Signy 35, CH-1260 Nyon. The paying agent is CACEIS Bank, Montrouge, Nyon Branch / Switzerland, Route de Signy 35, 1260 Nyon. - In the United Kingdom, the Fund's respective prospectuses, KIDs and annual reports are available at www.carmignac.co.uk, or upon request to the Management Company, or for the French Funds, at the offices of the Facilities Agent at BNP PARIBAS SECURITIES SERVICES, operating through its branch in London: 55 Moorgate, London EC2R. This material was prepared by Carmignac Gestion, Luxembourg or Carmignac Cuestion for the tops of funds in the portfolics of funds in the constitute investment advice. T characteristics or objectives as described in its prospectus.

CARMIGNAC GESTION, 24, place Vendôme - F-75001 Paris - Tél : (+33) 01 42 86 53 35 CARMIGNAC dESTION, 24, place verticine - F/5001 Paris - 1e1 : (+35) 01 42 65 55 55 Investment management company approved by the AMF Public limited company with share capital of € 13,500,000 - RCS Paris B 349 501 676 CARMIGNAC dESTION Luxembourg. - City Link - 7, rue de la Chapelle - L-1325 Luxembourg - Tel : (+352) 46 70 60 1 Subsidiary of Carmignac Gestion - Investment fund management company approved by the CSSF Public limited company with share capital of € 23,000,000 - RCS Luxembourg B 67 549

MARKETING COMMUNICATION

Please refer to the KID/prospectus of the fund before making any final investment decisions. For more information please visit www.carmignac.lu

